

DS-2XM6522WD-I(M) 2 MP Weather and Vandal Resistant Mobile Camera













Key Features

- Up to 2.0 megapixel high resolution
- 1920 × 1080 @30fps video
- Three video streams
- 4mm/6mm/8mm/12mm fixed lens
- 120dB Wide Dynamic Range
- 3D Digital Noise Reduction
- 3-axis adjustment

- DC12V & PoE (802.3af)
- IR range 30-50m
- IP68 weather-proof protection
- IK10 vandal-resistant protection
- M12 aviation plug (optional)
- Multiple smart events supported





Specification

| Camera | | |
|--------------------------|--|--|
| Image Sensor | 1/2.7" Progressive Scan CMOS | |
| Min. Illumination | 0.01Lux @ (F1.2, AGC ON), 0 Lux with IR | |
| Shutter Speed | 1/3 s to 1/100,000 s, support auto electronic shutter | |
| Slow Shutter | Support | |
| Lens | 6 mm, horizontal field of view 53.9° [4 mm (90°), 8 mm (37.9°), 12 mm (24.3°), optional] | |
| Lens Mount | M12 | |
| Day &Night | IR cut filter | |
| DNR | 3D DNR | |
| Wide Dynamic Range | 120dB | |
| 3-Axis Adjustment | Pan: -15° to 15°, tilt: 0° to 30°, rotate: -90° to 90° | |
| Compression Standard | | |
| Video Compression | Main stream: H.264 Sub stream: H.264/MJPEG Third stream: H.264 | |
| H.264 Type | Baseline Profile/Main Profile/High Profile | |
| H.264+ | Support | |
| Video Bit Rate | 32 Kbps to 16 Mbps | |
| Image | | |
| Max. Resolution | 1920 × 1080 | |
| Main Stream | 50Hz: 25fps (1920 × 1080, 1280 × 960, 1280×720) 60Hz: 30fps (1920 × 1080, 1280 × 960, 1280×720) | |
| Sub Stream | 50Hz: 25fps (704 × 576, 640 × 480, 352 × 288, 320 × 240) 60Hz: 30fps (704 × 480, 640 × 480, 352 × 240, 320 × 240) | |
| Third Stream | 50Hz: 25fps (1920 × 1080, 1280 × 960, 1280 ×720, 704 × 576, 640 × 480, 352 × 288, 320 × 240) 60Hz: 30fps (1920 × 1080, 1280 × 960, 1280 ×720, 704 × 480, 640 × 480, 352 × 240, 320 × 240) | |
| Image Enhancement | BLC/HLC/3D DNR/Defog/EIS | |
| Image Settings | Support rotate mode. Brightness, contrast, saturation, etc., adjustable via web browser and client software | |
| ROI (Region of Interest) | Support 4 fixed region for each stream, or face dynamic tracking | |
| Target Cropping | Support | |
| Day/Night Switch | Auto/Schedule/Triggered by Alarm In | |
| Picture Overlay | LOGO picture can be overlaid on video with 128 × 128, 24 bit bmp format | |
| Network | | |
| Network Storage | NAS (Support NFS, SMB/CIFS) | |
| Alarm Trigger | Motion Detection, Tampering Alarm, Network Disconnected, IP Address Conflict, Illegal Login, HDD full, HDD error | |
| Protocols | TCP/IP, UDP, ICMP, HTTP, HTTPS, FTP, DHCP, DNS, DDNS, RTP, RTSP, RTCP, PPPoE, NTP, UPnP, SMTP, SNMP, IGMP, 802.1X, QoS, IPv6 | |
| Standard | ONVIF (PROFILE S, PROFILE G), PSIA, CGI, ISAPI | |
| General Function | One-key Reset, Anti-Flicker, Three Streams, Heartbeat, Mirror, Password Protection, Privacy Mask, Watermark, IP Address Filter | |
| Smart Feature-set | | |
| Behavior Analysis | Line crossing detection, Intrusion detection, Region entrance, Region exiting, Unattended baggage, Object removal | |



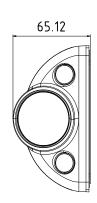
| Cross a pre-defined virtual line | | |
|---|--|--|
| Enter and loiter in a pre-defined virtual region | | |
| Enter a pre-defined virtual region from the outside place | | |
| Exit from a pre-defined virtual region | | |
| Objects left over in the pre-defined region such as the baggage, purse, dangerous materials | | |
| Objects removed from the pre-defined region, such as the exhibits on display. | | |
| Scene change detection, defocus detection | | |
| Human face appears in the image can be detected and trigger linkage method | | |
| Interface | | |
| -IM: M12 aviation plug | | |
| -I: 1 RJ45 10M/100M Ethernet port | | |
| | | |
| -40 °C to 70 °C (-40 °F to 158 °F), Humidity 95% or less (non-condensing) | | |
| DC12V; PoE (802.3af) | | |
| Max. 8.5W | | |
| 30-50m | | |
| IP68, IK10 | | |
| 163.7 × 122.6 × 65.1 mm (6.4" × 4.8" × 2.6") | | |
| 960g (2.1lbs) | | |
| | | |

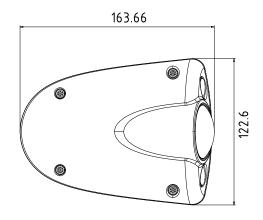
Order Models

DS-2XM6522WD-I: a RJ45 network interface and a power supply interface

DS-2XM6522WD-IM: an M12 aviation plug

Dimension

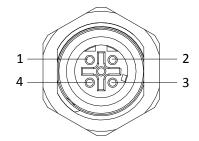




Unit: mm



Interface Description



| | M12 Wire | R-J45 Wire |
|-----|----------|------------|
| TX+ | 1 | 1 |
| TX- | 3 | 2 |
| RX+ | 2 | 3 |
| RX- | 4 | 6 |

M12 Interface Description